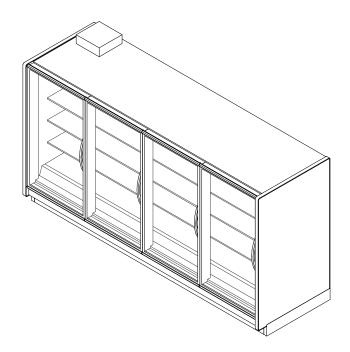
VNRBS

GENERAL NOTES:

- · Door frames are heated. Doors are not heated.
- · Lighting controls occupancy sensors are required.
- Option 1: OEM Provided: Lighting controls (on/off) are standard unless otherwise specified.
- Option 2: End User Provided: Lighting controls should be based on occupancy sensors.



SHIPPING WEIGHT		
Case	Weight	
VNRBS		







■ COMPONENT

ALL MEASUREMENTS ARE TAKEN PER
ASHRAE-72-2005 SPECIFICATIONS. HILLPHOENIX
REFRIGERATED DISPLAY CASES FOR SALE IN THE
UNITED STATES MEET OR EXCEED DEPARTMENT
OF EMPROYERS DEPARTMENT OF ENERGY 2017 REQUIREMENTS.

VNRBS

Rev. Date	Rev. #	Rev. Title
2-9-21	7	DATA UPDATE
7-14-20	6	DATA UPDATE



A DOVER COMPANY

VNRBS

ELECTRICAL DATA					
		High Effic	iency Fans		
Case	Fans Per	120	Volt		
Length	Case	Amps	Watts		
3 Door	2	0.43	52		
4 Door	2	0.43	52		

LIGHTING	DATA						
		OF	45	OP55 (Frer Onl		OP7 Sin	gle Swing
Case		120	Volts	120 V	olts/	120	Volts
Length	Door Size	Amps	Watts	Amps	Watts	Amps	Watts
3 Door	30"	0.49	58.2			0.47	56.4
4 Door	30"	0.65	77.6			0.62	74.3

ANTI CONDENSATE DATA						
			Infini	ty 90	Vista	C 160
Case		Number of	120 \	Volts	120	Volts
Length	Door Size	Doors	Amps	Watts	Amps	Watts
3 Door	30"	3	0.47	56.4	0.47	56.4
4 Door	30"	4	0.65	78.0	0.65	78.0

GUIDELINES AND CONTROL SETTINGS								
			BTUH/Door		Superheat Set			Discharge
		Door				Evaporator		
Application	Case Length	Size	Conventional	Parallel	(°F)	(°F)	Air (°F)	(FPM)
Beverage/Produce	3 & 4 Door	30"	374	363	6 - 8	34	38	145
Bakery/Dairy/Cut Produce/Deli/Floral	3 & 4 Door	30"	410	385	6 - 8	31	35	145
Meat/Seafood	3 & 4 Door	30"	441	413	6 - 8	28	33	145

DEFROST CONTROLS				
	Timed-Off Defrost			
Defrosts Per	Fail-Safe	Termination		
Day	(Min)	Temp (F)		
2	30	42		





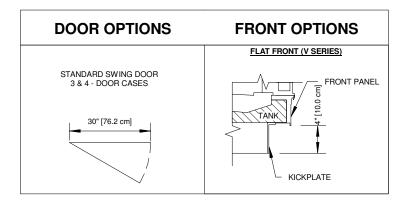
ALL MEASUREMENTS ARE TAKEN PER ASHRAE-72-2005 SPECIFICATIONS. HILLPHOENIX REFRIGERATED DISPLAY CASES FOR SALE IN THE UNITED STATES MEET OR EXCEED DEPARTMENT OF ENERGY 2017 REQUIREMENTS.

VNRBS

Rev. Date	Rev. #	Rev. Title
2-9-21	7	DATA UPDATE
7-14-20	6	DATA UPDATE



VNRBS









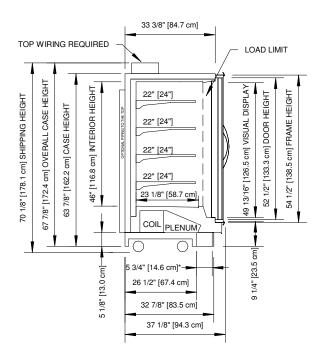
■ COMPONENT ALL MEASUREMENTS ARE TAKEN PER
ASHRAE-72-2005 SPECIFICATIONS. HILLPHOENIX
REFRIGERATED DISPLAY CASES FOR SALE IN THE
UNITED STATES MEET OR EXCEED DEPARTMENT
OF EMPROYERS AND RESULT OF THE PROPERTY. OF ENERGY 2017 REQUIREMENTS.

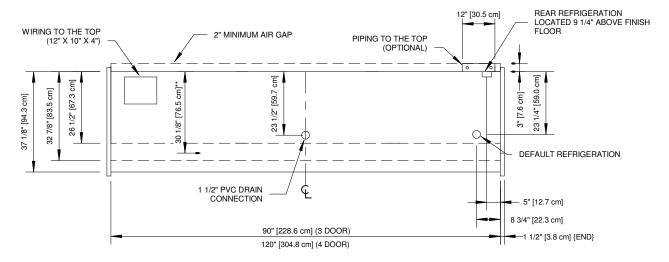
VNRBS

Rev. Date	Rev. #	Rev. Title
2-9-21	7	DATA UPDATE
7-14-20	6	DATA UPDATE



A DOVER COMPANY





NOTES:

- *: STUB-UP AREA
- **: RECOMMENDED STUB-UP CENTERLINE FOR ELECTRICAL AND HUB DRAINS.
- Ends add approximately 1" to case height, 1/2" to the back & 1" to the front.
- Shelf guideline: Typical configuration 4 rows of 22" or 24" shelves.
- Floral Shelf guideline: VNRBS case may be used with 2 rows of 18" deep shelves for a non-critical temperature floral application



VNRBS

Rev. Date	Rev. #	Rev. Title
2-9-21	7	DATA UPDATE
7-14-20	6	DATA UPDATE



ALL MEASUREMENTS ARE TAKEN PER ASHRAE-72-2005 SPECIFICATIONS. HILLPHOENIX REFRIGERATED DISPLAY CASES FOR SALE IN THE UNITED STATES MEET OR EXCEED DEPARTMENT OF ENERGY 2017 REQUIREMENTS.